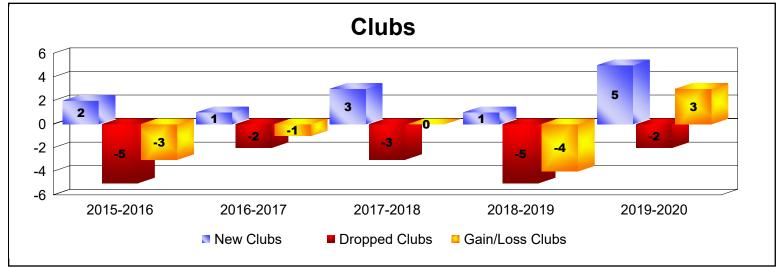
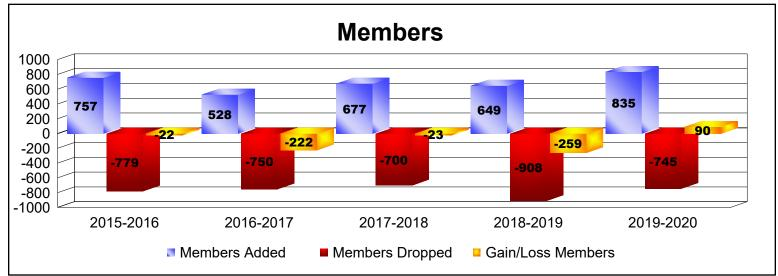
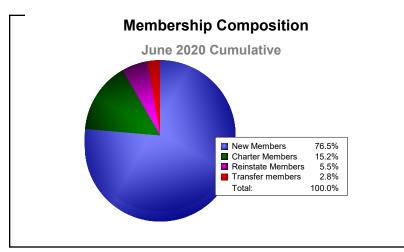
District 330 A

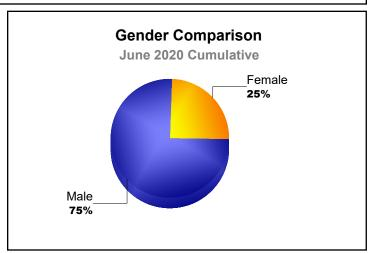
As of June 2020 Cumulative

Year	New Clubs	Dropped Clubs	Gain/ Loss Clubs	New Members	Charter Members	Reinstate Members	Transfer Members	Total Member Added	Total Members Dropped	Gain/ Loss Members
2015-2016	2	-5	-3	637	71	29	20	757	-779	-22
2016-2017	1	-2	-1	463	30	14	21	528	-750	-222
2017-2018	3	-3	0	561	62	36	18	677	-700	-23
2018-2019	1	-5	-4	542	30	11	66	649	-908	-259
2019-2020	5	-2	3	639	127	46	23	835	-745	90
Average	2	-3	-1	568	64	27	30	689	-776	-87









MBR0065 Page 1 of 1 7/7/2020 3:43:57AM